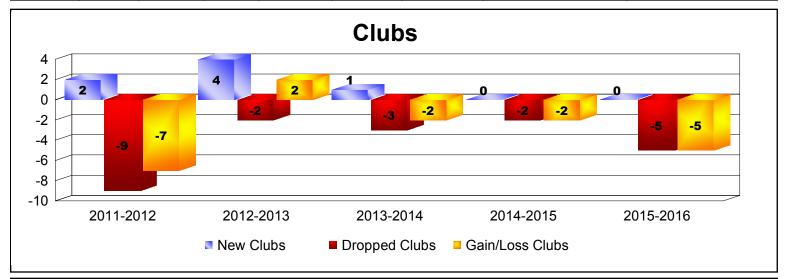
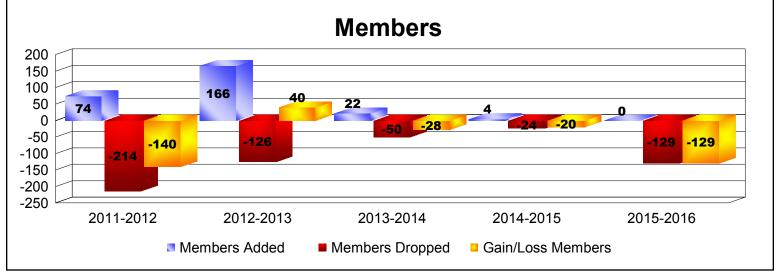
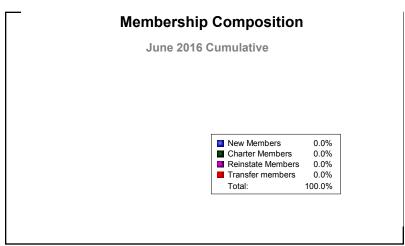
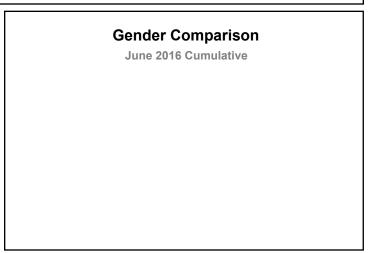
Disbanded DistrictsAs of June 2016 Cumulative

Year	New Clubs	Dropped Clubs	Gain/ Loss Clubs	New Members	Charter Members	Reinstate Members	Transfer Members	Total Member Added	Total Members Dropped	Gain/ Loss Members
2011-2012	2	-9	-7	16	40	18	0	74	-214	-140
2012-2013	4	-2	2	31	102	0	33	166	-126	40
2013-2014	1	-3	-2	2	20	0	0	22	-50	-28
2014-2015	0	-2	-2	4	0	0	0	4	-24	-20
2015-2016	0	-5	-5	0	0	0	0	0	-129	-129
Average	1	-4	-3	11	32	4	7	53	-109	-55









MBR0065 Page 1 of 1 9/15/2016 10:47:03AM